# SGLOCKS NARCH 2019 ISSUE 59

5 PIN SCREEN DOOR CYLINDERS

SAFE DRILLING EQUIPMENT

NEW SGT-PRODUCTS



www.sglocks.com.au



## ORIGINAL LISHI TOOLS



## WORLD 1st DOMESTIC LISHI 2 in 1 PICK RANGE

**NEW** LISHI INLINE RANGE

**EXCLUSIVE to SGLOCKS** 







Order at sglocks.com.au

## 

### M-BT ADVANCED CLONING REMOTE



**GENERATE REMOTES USING JMA APP** 





Art. M-BT

**Call for Prcing** 



-

GT2





#### **COMPATIBLE WITH**

#### FIXED CODE



#### **ROLLING CODE**



#### AND MORE ...

**ORDER YOUR FREE COPY TODAY AT** www.sglocks.com.au





## SAFESIORY

MSC Safe Co., Osborne Park, WA recently wrote to us letting us know about the following attack on a BURG-WACHTER CombiLine Safe.

"A customer bought a CL40E a little time ago. The safe was fitted in a wall unit of a house on the 1st floor but not bolted to a wall or floor as per the customer's requirements. The house was then broken into!

The thieves threw the safe down the curving staircase (doing major damage to the floor and walls of the house). They also stole lots of other items from around the house including the owners new \$150k BMW, they put the stolen goods and the entire safe in the BMW and drove away.

Later in the day the thieves placed the safe at the bottom of a large tree and kept driving the BMW in to the safe trying to get into it. In the meantime, the police were following the GPS tracker in the BMW. The police interrupted the thieves smashing the BMW by driving it back and forth into the safe. Some of the thieves were arrested and some ran into

the bushes and got away. The police recovered the now written off BMW and the unopened BURG Safe.

The safe was taken back to Fremantle police station, where MSC were called in to open the safe on behalf of the police and customer to recover the \$100k of jewellery that was still inside the Safe.

The customer ordered another CL40E from MSC (this time bolting it down) but the rigidity of the BURG safe saved the customer a loss of over \$100k worth of sentimental jewelry."







## COMBLIŅĘ













- Up to \$33,000 insurable rating
- 30 minutes fire protection
- Wall & Floor fixing options
- Electronic, keyed or finger scan options



CL 40 H(mm) W(mm) D(mm) 560 495 445



H(mm) W(mm) D(mm)
360 495 445



H(mm) W(mm) D(mm)
320 435 380






CL 10 S	CL 20 S	CL 40 S
Call for	Call for	Call for
Pricing	Pricing	Pricing





## 5 PIN CYLINDERS

Removable Cap for Easy Re-keying



A sit ID	Description	Tuesda Buiss a com
Art ID	Description	Trade Price (ex.GST)
495-3-CP-KA 1	5' Pin DBL EURO LAZY- KA 1	Call for Pricing
495-3-CP-KA 2	5' Pin DBL EURO LAZY- KA 2	Call for Pricing
495-3-CP-KA R	10 Pack of 5' Pin DBL EURO LAZY- Random Keyed alike group	Call for Pricing



Black SGSL-BL
White SGSL-WH
Primrose SGSL-PR

Individual
Call for Pricing
Box of 10
Call for Pricing

## HINGED

Black SGHI-BL
White SGHI-WH
Primrose SGHI-PR
Brown Art.
SGHI-BR

Individual
Call for Pricing
Box of 10

Call for Pricing

### **STRONGARM**

## MAGNETIC DRILL PRESS

#### **NO POWER NECESSARY**

- SUPERIOR PERFORMANCE
- SMALLER FOOTPRINT

Cordless Magnetic Drill Press MX-V with switchable magnet technology (MAGRIG), provides superior holding power, weighs less and with a smaller footprint compared to other magnetic drill presses.

Weighing in at only 7 kgs and a foot print of only 190mm x 80mm the MX-V provides **680kg HOLDING POWER** and is effective on thin and thick metal surfaces. The real surprise is it requires **NO ELECTRICITY.** 

Just flip the switch to stick the rig! The rig comes standard with drill collar for popular 1/2" drills including Metabo, Bosch, Milwaukee and DeWalt corded drills. Additional collar available for the DeWalt 20V Cordless drill.

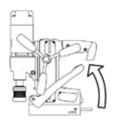
sqlocks.com.au



Place the MAGRIG to the safe & lock the MAGRIG in place.



Turn on the drill & slowly rotate the handles to drill into the safe.



When drilling is complete, simply release the lock & remove the MAGRIG



Call for Pricing



MiniVac™ Art. #MINIVAC

The light-weight MiniVac quickly attaches the MiniRig to safes and vaults.



Minirig®

### Call for Pricing

- The Pro Kit includes: the MiniRig and 2 Safe Drill Templates (for drilling S&G, LaGard and Diebold mechanical locks), Universal Dial Puller, plus a fitted Custom Case and it all weighs less than 4.5 kg.
- Precise depth control and accuracy makes safe drilling easy and more profitable. Innovative design, quality construction.
- Quick Disconnect design allows you to remove and replace the MiniRig in seconds from mounting options.
- Best of all, it can pay for itself in one or two openings!

#### SPECIALISED, HIGH QUALITY TOOLS FOR DRILLING SAFES & VAULTS



#### Safe Cracker Drill Bits

- STRONGER CARBIDE Specially Formulated Micro-Grain Titanium Tungsten Carbide tips. Unique geometric tips are diamond ground to razor sharpness.
- STRONGER BRAZING Ultra high temperature Copper braze adds strength and reduces tip failure from over heating.
- STRONGER SHANK High grade, Chrome-Moly steel shanks, tempered for extra durability.

Dia. Ø (mm)	Length (mm)	Art.	Price (exGST)
3	85	#184	Call for Pricing
3	150	#186	Call for Pricing
5	100	#364	Call for Pricing
6	100	#144	Call for Pricing
6	150	#146	Call for Pricing
6	300	#1412	Call for Pricing

Dia. Ø (mm)	Length (mm)	Art.	Price (exGST)
8	125	#565	Call for Pricing
8	200	#568	Call for Pricing
8	300	#5612	Call for Pricing
8	600	#5624	Call for Pricing
10	125	#385	Call for Pricing
10	200	#388	Call for Pricing

Dia. Ø (mm)	Length (mm)	Art.	Price (exGST)
10	300	#3812	Call for Pricing
10	600	#3824	Call for Pricing
12	150	#126	Call for Pricing
12	300	#1212	Call for Pricing
12	600	#1224	Call for Pricing

## GERMAN DRILL BITS VERSATILE, STRONG & LONG LASTING

#### Masonry Drill Bits

- BOKER Masonry Drills are 130° Tungsten Carbide tipped.
- For professional drilling in concrete. natural stone, masonry etc.
- Available in Long series.

т.	Ø x Length (mm)	Ex. GST
04	4 x 74	Call for Pricing
05	5 x 84	Call for Pricing
06	6 x 100	Call for Pricing
07	7 x 100	Call for Pricing
08	8 x 120	Call for Pricing

Art.	Ø x Length (mm)	Price Ex. GST
670 10	10 x 125	Call for Pricing
670 12	12 x 140	Call for Pricing
670 14	14 x 150	Call for Pricing
670 16	16 x 150	Call for Pricing

#### Safe Drill Bits


- BOKER Safe Drills are heavy duty drills designed for drilling materials inc. hard plate, steel & concrete.
- Long-life, diamond-ground & sharpened carbide cutting tip.
- Available in Long series.

Art.	Ø x Length (mm)	Price Ex. GST
650 4.0	4 x 74	Call for Pricing
650 6.0	6 x 84	Call for Pricing
650 6.5	6.5 x 100	Call for Pricing
650 8.0	8 x 100	Call for Pricing
650 10.0	10 x 120	Call for Pricing

Art.	Ø x Length (mm)	Price Ex. GST
650 12.0	12 x 125	Call for Pricing

Wide range of sizes available:
• 4mm Ø up to 14 Ø
• Std. & Long Series





### Universal Transponder **Key Heads**



Art. TKH-02

\* Head Only Blade sold separately



Compatible with all **(KD)** key blades



ALSO AVAILABLE WITH "FERRARI STYLE HEAD"

Art. TKH-01

\* Head Only Blade sold separately **QTY: 1-9 Call for** 

**Pricing** 

QTY: 10-19

**Call for Pricing** 

Call for **Pricing** 

## F SGT NEW VEHICLE SOLUTIONS

#### **NEW HOLDEN SMART KEY**

The new **SK-GM-CP** smart key works with the following vehicles:

Captiva CG 2014 - 2017

This key can be programmed with XTOOL-AUS using the pathway:

 HOLDEN\IMMOBILIZER\BY VEHICLE\ CAPTIVA\CG (2014-17)







Compatible Emergency Blade: SGT# GM-KEY-DR (Sold separately)

Call for **Pricing** 

Call for **Pricing** 

**OEM** 

#### **NEW SUZUKI REMOTE KEY**

The new **KR-SUZ-2B** integrated remote key works with the following vehicles.

- Swift AZ 2017- 2019
- Swift FZ 2011- 2017

This key can be programmed with XTOOL-AUS using the new 20 digit pin code software using the pathway:

AUS SUZUKI\AUS\VEHICLE\SWIFT\2012-2016

Call for **Pricing** 

Art. KR-SUZ-2B



Call for **Pricing** 

## TSGTSMARTKEY REMOTE DISPLAY PACKAGE



OIN (ICI)	
SGT-R-SK-BM-3B	SGT-R-SK-KI-3B
SGT-R-SK-CG-4B+1	SGT-R-SK-KI-4B
SGT-R-SK-FO-3B	SGT-R-SK-LEX-98-FSK-DG
SGT-R-SK-FO-3B-2	SGT-R-SK-MAZ-2B
SGT-R-SK-GM-4B+1	SGT-R-SK-MAZ-3B
SGT-R-SK-HY-3B	SGT-R-SK-MIT-3B
SGT-R-SK-HY-3B-2	SGT-R-SK-TOY-98-ASK-SI

SGT-R-SK-HY-4B

EMERGENCY KE	EY BLADES (Art.)
EB-BM-6-2	EB-HY-11
EB-MAZ-11	EB-HY-11D
EB-CG-15	EB-HY-19D
EB-FO-24	EB-HY-18
EB-LEX-30	EB-HY-18-2
EB-TOY-30	EB-MIT-8D

Worth over \$1200



ORIGINAL LISHI TOOLS

#### C4 With Mushroom pins **Picking competition**



Best time on each night wins a FREE C4 Lishi Pick!

### UP COMING...

## SMITH BRANCH MEETINGS



#### **SG** Locks

101-109 DEAKIN ST, SILVERWATER NSW 2128

FROM 6.30 PM TUESDAY 5 MARCH

HANDS ON TRAINING





DIRTY BIRD FOOD TRUCK & DRINKS FROM 6:30PM, WITH MEETING STARTING AT 7PM. Presentations on New Products & Hands on Training.





#### **QA** HOTEL

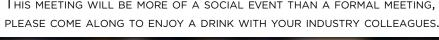
64 JAMES ST, NEW FARM QLD 4005

FROM 6.30 PM FRIDAY 8 MARCH

HANDS ON TRAINING



This meeting will be more of a social event than a formal meeting,





**NEW LISH TOOLS** 



**SGT AUTOMOTIVE** 



**LOCKTON LOCKS** 

### ক SGT Tech Tips

#### **HYUNDAI 130 GD PROX KEY PROGRAMMING**

The purpose of this month's tech tip is to explain how the XTOOL can program a smart key to a Hyundai i30 GD 2012-2016.

This vehicle is the 1st of the Hyundai/Kia vehicles that do not have a slot in the centre console for programming.

SGT>>> Part number : SK-HY-3B ( SK-HY-4B can also be used. Although the Panic button will not work)

XTOOL Path: HYUNDAI \ Program immobiliser remote \ Select from vehicle \ General \ i30GDe\ 2013-2017 \ smart key system

#### STEPS: ALL KEYS LOST & ADD KEY

- 1: Turn OFF the ignition switch and press OK to continue. ( Press the ignition start button until there are NO dashlights)
- 2: Turn ON the hazard light switch located in the centre of the dashboard above the radio and press OK to continue.
- 3: Select program smart keys

4: Input the security code ( if you cannot obtain this from the dealership please contact support on 02) 9352-0600)

- 5: The XTOOL will now prompt you to hold the key vertically and contact the ignition switch ( Hold the key as shown in the picture- the positioning of the key is critical! and push in the ignition switch for 2 secs) a successful message will display on the XTOOL.
- 6: The XTOOL will now prompt you to repeat this procedure with the next key.
- 7: The XTOOL will display the message "Please exit the system, check the smart key programmed or not "press OK and back out of menu's until you see the menu that indicates what system ie; smart key system.
- 8: Press the remote on the keys programmed to see if they have programmed in, if the remote does not work repeat the procedure again.
- 9: To start the vehicle put your foot on the brake pedal and cycle the ignition switch - If it's a manual vehicle you will also have to depress the clutch

10: Job Done!



Start Button



SG Tech Team 4



Want to get in touch or have an enquiry for the SG Tech Team? Call us on (02) 9352 0600

#### **Online Promo Offer**

## FREE

with online orders over \$590.00\*

#### **SGLOCK**

\* Limit of 1 promotional item per customer, per week, during the promotional period, or while stocks last.

metabo



#### **SGLOCKS Copper** Vacuum Tumbler

- · Double-wall vacuum construction
- Copper insulation
- · Keeps drinks hot for 8 and cold for 24 hours
- · Prevents condensation on the outside of the tumbler
- · Design fits easily under most single cup or K-cup coffee makers
- · Easy sipping, push-on lid with slide closure
- · Wide opening for comfortable filling and pouring
- 300 ml volume capacity

Order total excludes BURG-WACHTER Safes. Order total excludes GST. Offer valid from 4th March 2019, while stocks last.















**keuport.** 

ROLA-CASE



Lockdecoders



















www.facebook.com/ SG.LockandSec



**Head Office** PH: 02 9352 0600 FAX: 02 9748 0566



**Cole Cullen** 



**Vince Carson** 



**Jason Baker** 0438 909 840



**Henry Guldon** 0400 613 714



**NZ Toll Free** 0800 00 15 98

**Your Sales Managers:** 

0404 808 807

0437 770 576